
# ARRAY

SERIES OVERVIEW



WOUD

ARRAY IS INSPIRED BY THE WOODEN SLATE CLADDING FOUND IN MODERN ARCHITECTURE. WITH ITS GEOMETRIC SHAPE AND HORIZONTAL SLATES, ARRAY CREATES A STRONG VISUAL DEPTH EFFECT FROM CATCHING BOTH LIGHT AND SHADOW. THE ILLUSION OF TRANSPARENCY IS INTENDED TO CREATE A FEELING OF GROWING CURIOSITY AS YOU GET A GLIMPSE OF WHAT IS HIDDEN BEHIND THE CLOSED DOORS. THE SLEEK LEGS LIFT THE SIDEBOARD FROM THE GROUND CREATING AN ELEGANT CONTRAST BETWEEN THE SOLID WOODEN CABINET ON TOP AND THE THIN METAL CONSTRUCTION UNDERNEATH. THE ARRAY SERIES IS GRAPHICAL AND MODERN IN ITS EXPRESSION WITH A MYSTERIOUS SHELL TO CONTAIN YOUR PERSONAL ITEMS

Kasper Vikolaj



ARRAY SIDEBOARD 120 DESIGNED BY SAYS WHO

ARRAY HAS SPACIOUS STORAGE OPTIONS WITH ITS OAK VENEERED SHELVES. YOU CAN REARRANGE THEM OR REMOVE THEM COMPLETELY TO HAVE ONE OPEN SPACE. THE WOODEN DOORS ALL HAVE SOFT CLOSE







THE SLEEK **METAL LEGS** LIFT THE SIDEBOARDS FROM THE GROUND CREATING AN ELEGANT CONTRAST







ARRAY SIDEBOARD 120 DESIGNED BY SAYS WHO





ARRAY LOW SIDEBOARD DESIGNED BY SAYS WHO





### **SPECIFICATION**

DESIGNER SAYS WHO

CABINET WALNUT / WHITE PIGMENTED / BLACK PAINTED OAK VENEER

FRAME BLACK PAINTED METAL

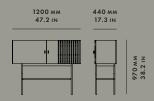
SHELVES OAK/WALNUT VENEERED SHELVES INSIDE

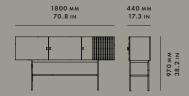
HANDLE BLACK PAINTED METAL

FEET ADJUSTABLE

HINGES SOFT CLOSE

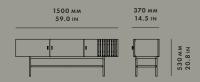
## **SIDEBOARDS**





# LOW SIDEBOARDS





### **HIGHBOARD**

